


Everyday Success Kindergarten






Basic Skills





Red

Directions: Color each picture **red**. Then, draw a picture of something else **red**.

Colors









One Step Further Find a red book.

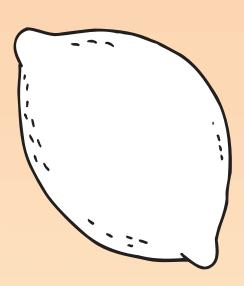
Find a red book.


Ask an adult to read it to you.


Colors

Yellow

Directions: Color each picture yellow. Then, draw a picture of something else yellow.







One Step Further


Look around your home for one of these yellow objects. Can you find one?



Blue


Directions: Circle the **blue** picture in each row.

Colors













One Step Further
Look outside for something blue. What did you find? Draw it here.


Green

Directions: Color each picture green.










One Step Further
Go outside and find three green leaves. Trace one of them here.




Orange

Directions: Circle the orange picture in each row.

Colors








One Step Further


Look around your home for something orange. What did you find? Draw it here.

Purple

Directions: Color each picture purple.









One Step Further

Look around the room for something purple. What did you find? Draw it here.




Black

Directions: Circle the black picture in each row.

Colors







One Step Further
Look outside for something black. What did you find? Draw it here.

Colors

Brown

Directions: Circle the **brown** picture in each row.











One Step Further
Think of another object that is brown. Draw it here.



Review: Colors

Directions: Color each picture the same color as the crayon above it.

Colors





One Step Further

What color is the shirt you are wearing? What color are your socks?